
# PROSPECT - LEFFERTS GARDENS

A quarterly analysis of multifamily sales in Prospect - Lefferts Gardens, Brooklyn

2nd Quarter 2016



# Multifamily Market Report, 2nd Quarter 2016 Prospect - Lefferts Gardens, Brooklyn



## NEIGHBORHOOD BOUNDARIES

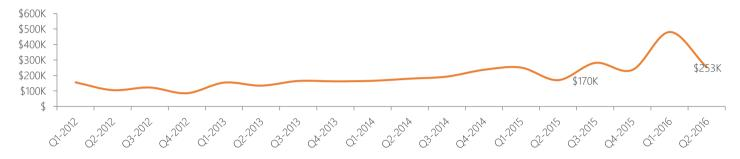


#### **MULTIFAMILY STATS**





## Average Sale Price per Unit



#### Number of Units Sold

Quarter	2014	2015	2016
Q1	92	191	15
Q2	151	63	75
Q3	124	78	
04	181	51	



## Number of Buildings Sold

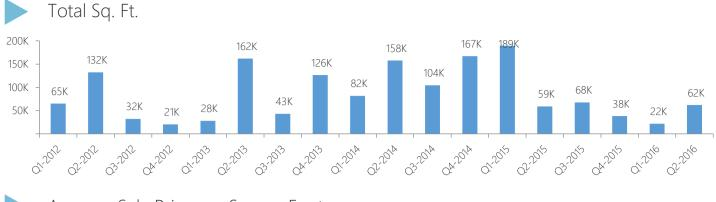
Quarter	2014	2015	2016
Q1	6	10	3
Q2	5	5	10
Q3	10	7	
Q4	5	5	



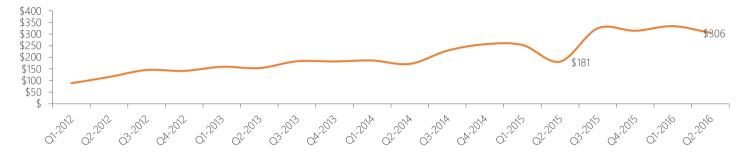
### Number of Transactions

Quarter	2014	2015	2016
Q1	6	10	3
Q2	5	5	10
Q3	8	7	
04	5	5	





Average Sale Price per Square Foot

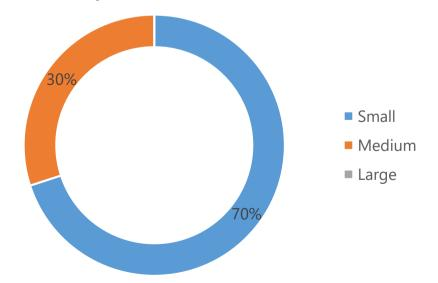


### **MULTIFAMILY SIZE**

Size of Multifamily Properties Sold

Multifamily size	Avg. price/unit	Y-o-Y	Avg. price/sqft	Y-o-Y	Sales volume	Sales	Buildings	Units
Small	\$387,963	147%	\$383	138%	\$10,475,000	7	7	27
Medium	\$176,563	1%	\$245	29%	\$8,475,000	3	3	48
Large	-	-	-	-	\$0	0	0	0

Small (up to 10 units), Medium (between 10 and 50 units), Large (more than 50 units)



### LIST OF TRANSACTIONS

Address	Sale date	Sale price	Property type	Units	Sqft	Price/sqft	Pkg. deal
213 Clarkson Ave	15-Apr-16	\$3,850,000	Medium multifamily	16	13,600	\$283	No
75 Clarkson Ave	20-May-16	\$3,000,000	Small multifamily	5	5,444	\$551	No
341 Lincoln Rd	6-Apr-16	\$2,925,000	Medium multifamily	16	9,600	\$305	No
207 Ocean Ave	28-Jun-16	\$2,645,000	Small multifamily	3	2,994	\$883	No
249 Midwood St	4-May-16	\$1,700,000	Medium multifamily	16	11,440	\$149	No
280 Rutland Rd	18-Apr-16	\$1,100,000	Small multifamily	3	3,072	\$358	No
342 Parkside Ave	2-May-16	\$1,030,000	Small multifamily	3	2,868	\$359	No
658 Rogers Ave	21-Jun-16	\$950,000	Small multifamily	6	4,428	\$215	No
426 Fenimore St	24-May-16	\$900,000	Small multifamily	3	3,060	\$294	No
126 Winthrop St	15-Jun-16	\$850,000	Small multifamily	4	5,500	\$155	No