


## MIDTOWN MANHATTAN

A quarterly analysis of multifamily sales in Midtown Manhattan, Manhattan

4th Quarter 2016





# Multifamily Market Report, 4th Quarter 2016 Midtown Manhattan, Manhattan

### **SUMMARY**



-86% YoY

NO. OF TRANSACTIONS



AVERAGE PRICE/UNIT



48% YoY

AVERAGE PRICE/SO.FT.



75% YoY

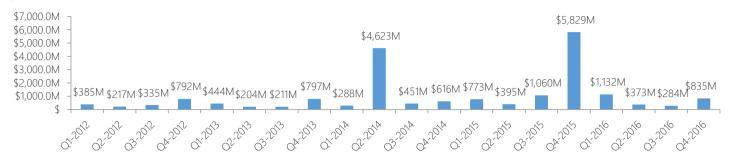
### **NEIGHBORHOOD BOUNDARIES**



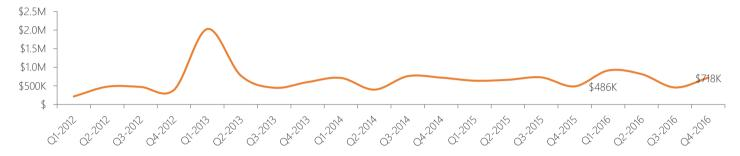


#### **MULTIFAMILY STATS**

### Sales Volume



### Average Sale Price per Unit



#### Number of Units Sold

| Quarter | 2014  | 2015  | 2016 |
|---------|-------|-------|------|
| Q1      | 404   | 1166  | 1241 |
| Q2      | 11628 | 594   | 457  |
| Q3      | 594   | 1456  | 622  |
| 04      | 855   | 11984 | 1163 |



### Number of Buildings Sold

| Quarter | 2014 | 2015 | 2016 |
|---------|------|------|------|
| Q1      | 14   | 44   | 28   |
| Q2      | 20   | 28   | 31   |
| Q3      | 25   | 36   | 37   |
| Q4      | 44   | 40   | 25   |

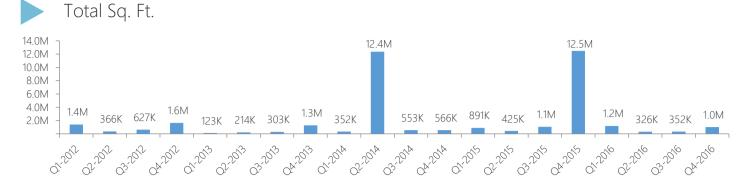


#### Number of Transactions

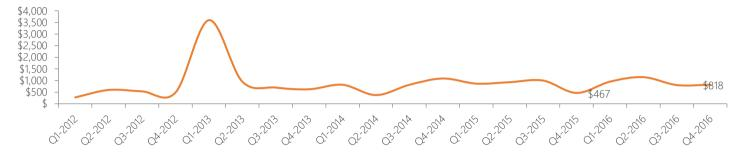
| Quarter | 2014 | 2015 | 2016 |
|---------|------|------|------|
| Q1      | 13   | 37   | 22   |
| Q2      | 18   | 24   | 29   |
| Q3      | 24   | 32   | 34   |
| 04      | 41   | 33   | 23   |







Average Sale Price per Square Foot



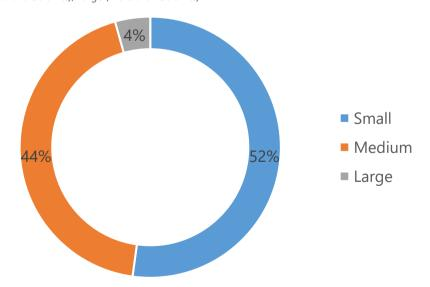
#### **MULTIFAMILY SIZE**



Size of Multifamily Properties Sold

| Multifamily size | Avg. price/unit | Y-o-Y | Avg. price/sqft | Y-o-Y | Sales volume  | Sales | Buildings | Units |
|------------------|-----------------|-------|-----------------|-------|---------------|-------|-----------|-------|
| Small            | \$1,287,705     | 10%   | \$1,316         | 14%   | \$83,700,818  | 12    | 12        | 65    |
| Medium           | \$669,464       | 20%   | \$1,026         | 30%   | \$131,215,000 | 10    | 12        | 196   |
| Large            | \$687,361       | 44%   | \$748           | 65%   | \$620,000,000 | 1     | 1         | 902   |

Small (up to 10 units), Medium (between 10 and 50 units), Large (more than 50 units)





### LIST OF TRANSACTIONS

| Address         | Sale date | Sale price    | Property type      | Units | Sqft    | Price/sqft | Pkg. deal |
|-----------------|-----------|---------------|--------------------|-------|---------|------------|-----------|
| 500 2 Ave       | 8-Dec-16  | \$620,000,000 | Large multifamily  | 902   | 829,024 | \$748      | No        |
| 222 W 21 St     | 10-Nov-16 | \$29,400,000  | Small multifamily  | 9     | 8,540   | \$1,461    | Yes       |
| 224 W 21 St     | 10-Nov-16 | \$29,400,000  | Medium multifamily | 12    | 11,580  | \$1,461    | Yes       |
| 114-116 E 40 St | 21-Nov-16 | \$27,500,000  | Medium multifamily | 37    | 26,178  | \$1,051    | No        |
| 21 E 37 St      | 21-Dec-16 | \$13,500,000  | Medium multifamily | 10    | 7,202   | \$1,874    | No        |
| 218 E 27 St     | 6-Dec-16  | \$13,100,000  | Medium multifamily | 20    | 9,625   | \$681      | Yes       |
| 220 E 27 St     | 6-Dec-16  | \$13,100,000  | Medium multifamily | 20    | 9,625   | \$681      | Yes       |
| 275 5 Ave       | 5-Dec-16  | \$12,000,000  | Small multifamily  | 8     | 9,280   | \$1,293    | No        |
| 153 E 26 St     | 7-Oct-16  | \$11,800,000  | Medium multifamily | 15    | 15,800  | \$747      | No        |
| 130 10 Ave      | 4-Nov-16  | \$10,581,818  | Small multifamily  | 5     | 5,225   | \$2,025    | No        |
| 205 E 17 St     | 22-Dec-16 | \$8,700,000   | Small multifamily  | 5     | 6,932   | \$1,255    | No        |
| 192 8 Ave       | 16-Dec-16 | \$8,250,000   | Small multifamily  | 6     | 4,447   | \$1,855    | No        |
| 445 W 36 St     | 28-Oct-16 | \$7,950,000   | Medium multifamily | 24    | 8,214   | \$968      | No        |
| 194 3 Ave       | 21-Dec-16 | \$7,700,000   | Small multifamily  | 4     | 6,808   | \$1,131    | No        |
| 121 E 37 St     | 5-Dec-16  | \$7,463,000   | Medium multifamily | 12    | 7,080   | \$1,054    | No        |
| 244 E 46 St     | 27-Oct-16 | \$7,250,000   | Medium multifamily | 13    | 9,145   | \$793      | No        |
| 497 3 Ave       | 2-Nov-16  | \$7,200,000   | Medium multifamily | 13    | 8,510   | \$846      | No        |
| 52 W 21 St      | 14-Oct-16 | \$6,625,000   | Small multifamily  | 5     | 5,118   | \$1,294    | No        |
| 151 E 38 St     | 5-Dec-16  | \$6,052,000   | Medium multifamily | 11    | 6,357   | \$952      | No        |
| 459 W 24 St     | 26-Oct-16 | \$5,950,000   | Small multifamily  | 4     | 2,890   | \$2,059    | No        |
| 312 E 52 St     | 22-Dec-16 | \$5,700,000   | Small multifamily  | 3     | 4,500   | \$1,267    | No        |
| 973 2 Ave       | 23-Dec-16 | \$5,500,000   | Small multifamily  | 4     | 4,640   | \$1,185    | No        |
| 308 E 52 St     | 1-Nov-16  | \$4,625,000   | Small multifamily  | 4     | 3,952   | \$1,170    | No        |
| 2 E 30 St       | 5-Dec-16  | \$4,584,000   | Small multifamily  | 9     | 5,719   | \$802      | No        |
| 148 W 15 St     | 5-Dec-16  | \$3,485,000   | Small multifamily  | 8     | 4,100   | \$850      | No        |