
## FORT HAMILTON

A quarterly analysis of multifamily sales in Fort Hamilton, Brooklyn

2nd Quarter 2016



# Multifamily Market Report, 2nd Quarter 2016 Fort Hamilton, Brooklyn

### SUMMARY

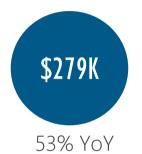




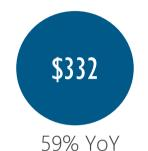
#### NO. OF TRANSACTIONS



AVERAGE PRICE/UNIT



AVERAGE PRICE/SO.FT.



#### **NEIGHBORHOOD BOUNDARIES**

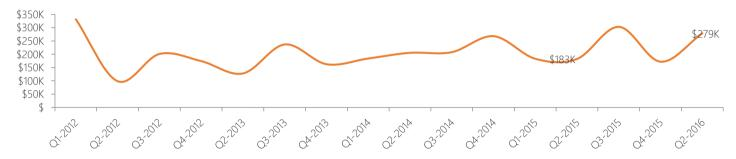


#### **MULTIFAMILY STATS**

#### Sales Volume



### Average Sale Price per Unit



#### Number of Units Sold

Quarter	2014	2015	2016
Q1	18	68	-
Q2	31	23	58
Q3	15	118	
04	28	9	

### Number of Buildings Sold

Quarter	2014	2015	2016
Q1	3	5	-
Q2	6	2	8
Q3	3	7	
Q4	3	2	

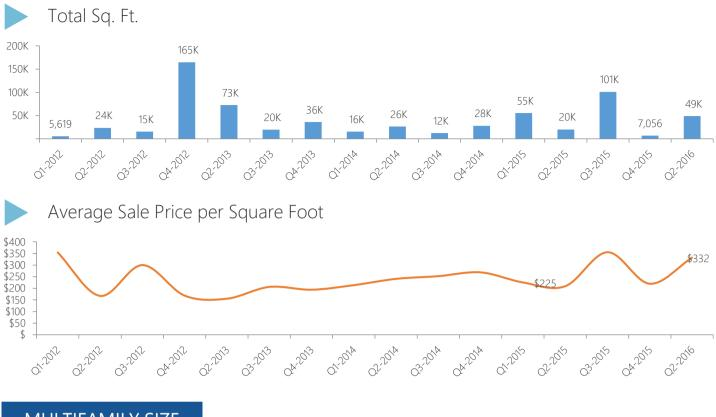
#### Number of Transactions

Quarter	2014	2015	2016
Q1	3	5	-
Q2	6	2	8
Q3	3	6	
04	3	2	







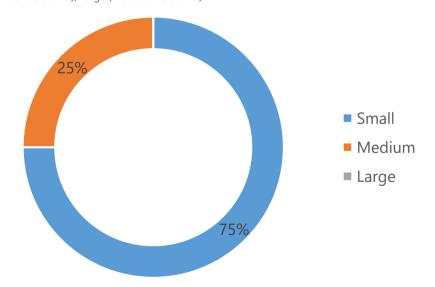


#### **MULTIFAMILY SIZE**

Size of Multifamily Properties Sold

Multifamily size	Avg. price/unit	Y-o-Y	Avg. price/sqft	Y-o-Y	Sales volume	Sales	Buildings	Units
Small	\$287,340	331%	\$311	364%	\$7,183,500	6	6	25
Medium	\$272,727	36%	\$350	50%	\$9,000,000	2	2	33
Large	-	-	-	-	\$0	0	0	0

Small (up to 10 units), Medium (between 10 and 50 units), Large (more than 50 units)



### LIST OF TRANSACTIONS

Address	Sale date	Sale price	Property type	Units	Sqft	Price/sqft	Pkg. deal
338 96 St	20-Apr-16	\$6,400,000	Medium multifamily	23	12,609	\$508	No
111 Dahlgren Pl	23-Jun-16	\$2,600,000	Medium multifamily	10	13,090	\$199	No
9454 Ridge Blvd	3-Jun-16	\$1,360,000	Small multifamily	3	2,860	\$476	No
364 92 St	17-Jun-16	\$1,355,500	Small multifamily	4	3,000	\$452	No
315 Marine Ave	14-Jun-16	\$1,280,000	Small multifamily	3	2,684	\$477	No
112 Gatling Pl	28-Jun-16	\$1,200,000	Small multifamily	6	5,100	\$235	No
354 90 St	26-May-16	\$1,000,000	Small multifamily	6	6,450	\$155	No
655 90 St	3-May-16	\$988,000	Small multifamily	3	2,992	\$330	No