
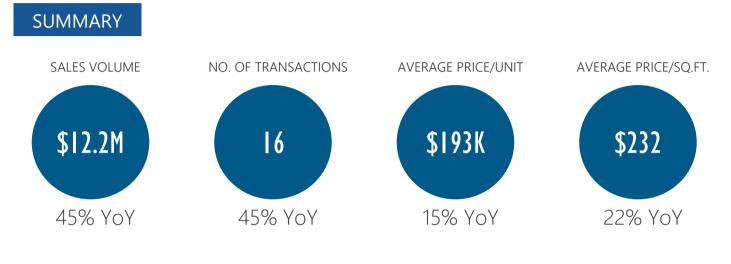
CYPRESS HILLS

A quarterly analysis of multifamily sales in Cypress Hills, Brooklyn

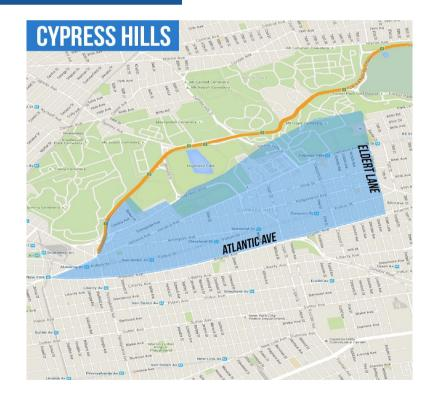
2nd Quarter 2016



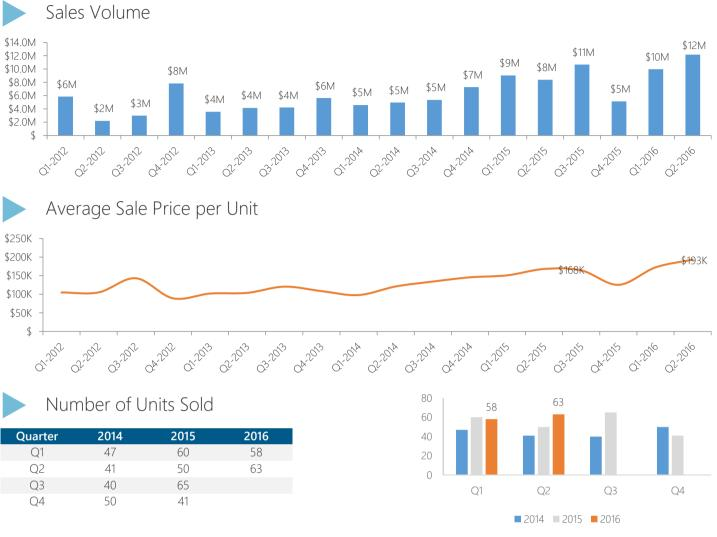
Multifamily Market Report, 2nd Quarter 2016 Cypress Hills, Brooklyn



NEIGHBORHOOD BOUNDARIES



MULTIFAMILY STATS

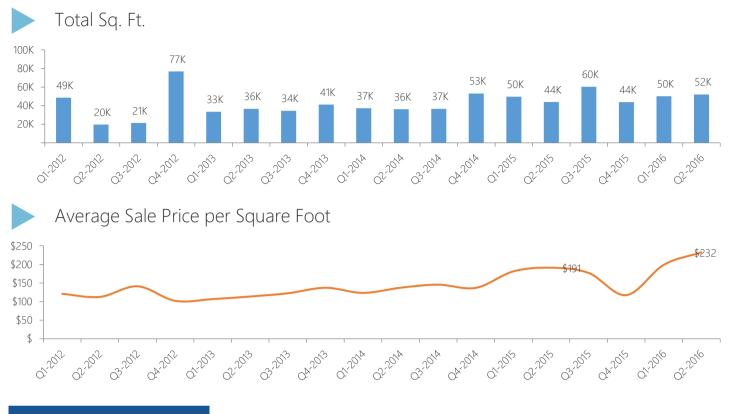






Quarter	2014	2015	2016
Q1	10	12	15
Q2	10	11	16
Q3	9	14	
Q4	14	10	



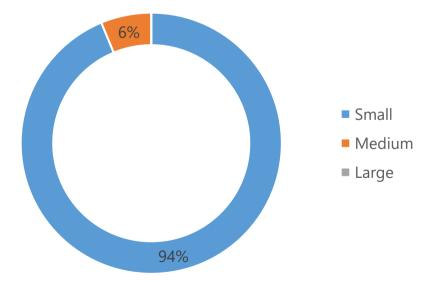


MULTIFAMILY SIZE

Size of Multifamily Properties Sold

Multifamily size	Avg. price/unit	Y-o-Y	Avg. price/sqft	Y-o-Y	Sales volume	Sales	Buildings	Units
Small	\$213,280	27%	\$228	19%	\$10,664,000	15	15	50
Medium	\$115,769	-	\$273	-	\$1,505,000	1	1	13
Large	-	-	-	-	\$0	0	0	0

Small (up to 10 units), Medium (between 10 and 50 units), Large (more than 50 units)



LIST OF TRANSACTIONS

Address	Sale date	Sale price	Property type	Units	Sqft	Price/sqft	Pkg. deal
2873 Atlantic Ave	16-Jun-16	\$1,505,000	Medium multifamily	13	5,520	\$273	No
2587 Atlantic Ave	14-Apr-16	\$1,400,000	Small multifamily	4	5,241	\$267	No
2587 Atlantic Ave	3-Jun-16	\$1,400,000	Small multifamily	4	5,241	\$267	No
132 Vermont St	12-Apr-16	\$900,000	Small multifamily	4	3,280	\$274	No
40 Georgia Ave	3-Jun-16	\$876,000	Small multifamily	3	1,712	\$440	Yes
143 Vermont St	28-Apr-16	\$760,000	Small multifamily	3	2,898	\$262	No
166 Linwood St	6-Jun-16	\$730,000	Small multifamily	4	3,058	\$239	No
968 Jamaica Ave	18-May-16	\$640,000	Small multifamily	3	3,585	\$179	No
216 Linwood St	3-May-16	\$625,000	Small multifamily	3	3,702	\$169	No
185 Shepherd Ave	13-May-16	\$580,000	Small multifamily	3	2,274	\$255	No
65 Obrien Pl	26-May-16	\$553,000	Small multifamily	3	3,091	\$179	No
248 Lincoln Ave	13-Apr-16	\$530,000	Small multifamily	3	2,080	\$255	No
204 Lincoln Ave	3-Jun-16	\$520,000	Small multifamily	4	3,300	\$158	No
274 Crescent St	11-May-16	\$500,000	Small multifamily	3	2,453	\$204	No
197 Nichols Ave	4-May-16	\$350,000	Small multifamily	3	2,052	\$171	No
2725 Fulton St	1-Jun-16	\$300,000	Small multifamily	3	2,600	\$115	No