# **CHINATOWN**

A quarterly analysis of multifamily sales in Chinatown, Manhattan

2nd Quarter 2016



o: 718-747-8215 | c: 347-501-0860 | e: Contact@TheRatnerTeam.com Warren Lewis Sotheby's International Realty

# Multifamily Market Report, 2nd Quarter 2016 Chinatown, Manhattan

### SUMMARY





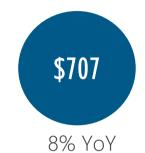
NO. OF TRANSACTIONS



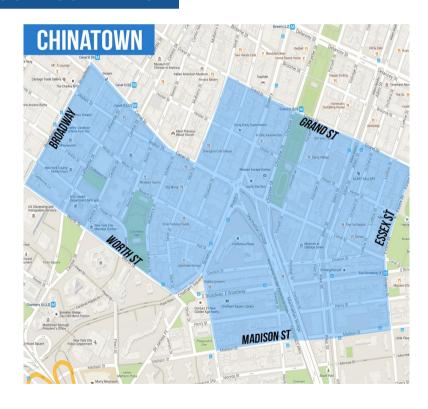
AVERAGE PRICE/UNIT



AVERAGE PRICE/SO.FT.



#### **NEIGHBORHOOD BOUNDARIES**

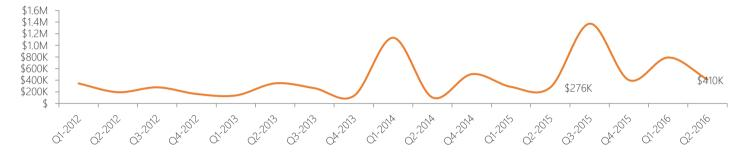


#### **MULTIFAMILY STATS**





### Average Sale Price per Unit



#### Number of Units Sold

Quarter	2014	2015	2016
Q1	23	119	23
Q2	40	63	90
Q3	-	9	
04	44	95	

#### 150 100 50 Q1 Q2 Q3 Q4

### Number of Buildings Sold

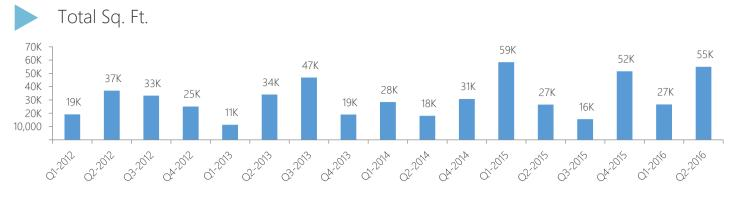
Quarter	2014	2015	2016
Q1	3	6	3
Q2	2	3	4
Q3	-	1	
Q4	3	5	



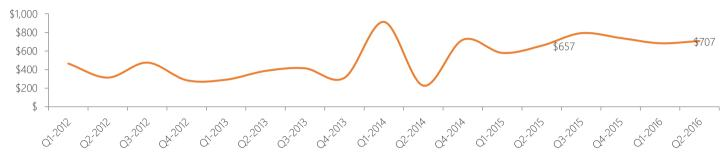
#### Number of Transactions

Quarter	2014	2015	2016
Q1	3	5	3
Q2	2	3	4
Q3	-	1	
04	3	3	







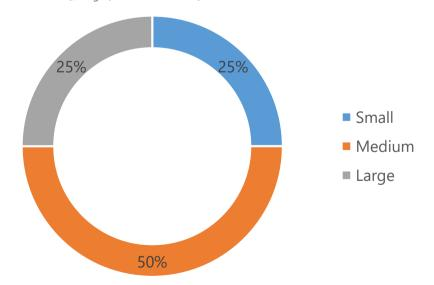


#### **MULTIFAMILY SIZE**

Size of Multifamily Properties Sold

Multifamily size	Avg. price/unit	Y-o-Y	Avg. price/sqft	Y-o-Y	Sales volume	Sales	Buildings	Units
Small	-	-	\$826	-	\$1,981,452	1	0	0
Medium	\$517,949	87%	\$883	34%	\$20,200,000	2	2	39
Large	\$327,451	-	\$563	-	\$16,700,000	1	1	51

Small (up to 10 units), Medium (between 10 and 50 units), Large (more than 50 units)



### LIST OF TRANSACTIONS

Address	Sale date	Sale price	Property type	Units	Sqft	Price/sqft	Pkg. deal
58 Elizabeth St	13-May-16	\$16,700,000	Large multifamily	51	29,680	\$563	No
119 Hester St	5-Apr-16	\$16,500,000	Medium multifamily	29	17,025	\$969	No
19 Pell St	26-May-16	\$3,700,000	Medium multifamily	10	5,860	\$631	No
272 Canal St	18-May-16	\$1,981,452	Small multifamily	2	2,400	\$826	No